

Subject:Laboratory Report # OEM138-001.3Submitter:Omar Al Taher, Johanson Dielectrics, Inc.Description:Tin Whisker Qualification by Temperature Cycle Stress,<br/>Part #500R15W473KV4 100% SnDate:November 17, 2005

Jeff Shearer SEM Laboratory Manager (610) 939-9500 x-37 e-mail jshearer@siliconcert.com 4201 Pottsville Pike, Bldg. 4A Reading, PA 19605 Fax (610) 939-1010

#### Problem:

Capacitors from four groups were evaluated for tin whisker growth as per iNEMI recommendations. The units were examined before and after temperature cycle stress. The units were temperature cycle stressed, -55C to 85C, 1000 cycles. The devices were inspected as per JEDEC standard JESD22A121.

Four reports detailing the tin whisker results will be issued. One report for each capacitor group. The capacitor group contained in this report is: 500R15W473KV4 lot #514-7276 100% Sn, 0805 size

#### Summary:

• Fifteen capacitors with a total of 30 terminations were scanned for the presence of whiskers pre- and post- temperature cycling stress. The capacitors were labeled '1' through '15'. The terminations on each capacitor were labeled 'left' and 'right'.

• No whiskers were observed 'pre-temperature cycle stress' on any of the 30 terminations.

• Representative images were made of 18 terminations before (pre) temperature cycle stress at magnifications of 250x and 2500x to show the general plating structure.

• All 30 terminations were inspected post-temperature cycling. Images were made of 18 terminations after 1000 cycle stress at magnifications of 250x and 2500x to document the longest tin whiskers, if present.

• The documented detailed inspection for tin whiskers\* on 18 selected terminations are as follows: (\* Note: The whisker length reported is the total axial whisker length as per JEDEC std. JESD22A121 definition 3.1. Also only whiskers of 10um or greater in length should be classified as 'true' whiskers as per JEDEC std. JESD22A121 definition 3.2. Growths less than 10um are included in the listing for reference purposes.)

Capacitor #	<b>Termination</b>	Area #	Longest Whisker length (um)	Whisker Density **
1	left	1	no whiskers observed	N/A
1	right	2	no whiskers observed	N/A
3	left	3	4	N/A
3	right	4	no whiskers observed	N/A
5	left	5	no whiskers observed	N/A
5	right	6	no whiskers observed	N/A
7	left	7	no whiskers observed	N/A
7	right	8	no whiskers observed	N/A
11/17/05			PROPRIETARY Use pursuant to Company Instructions	Page 1 of 38



#### Laboratory Report #OEM138-001 Tin Whisker Qualification - Temp Cycle

Capacitor #	Termination	Area #	Longest Whisker length (um)	Whisker Density
9	left	9	no whiskers observed	N/A
9	right	10	no whiskers observed	N/A
10	left	11	2	N/A
10	right	12	3	N/A
12	left	13	2	N/A
12	right	14	no whiskers observed	N/A
13	left	15	3	N/A
13	right	16	no whiskers observed	N/A
15	left	17	no whiskers observed	N/A
15	right	18	no whiskers observed	N/A

\*\* Note: Whisker Density is based on observed whiskers 10um or more in length.

N/A indicates 'not applicable' since no whiskers >10um were observed


• Observed whiskers were of the 'straight' classification.

• All observed whiskers passed the criteria requiring a length of less than 40um as per iNEMI test requirements. (JEDEC does not stipulate a fail criteria, only a test procedure.)

#### **Conclusion:**

All devices examined within the capacitor group, **500R15W473KV4 lot #514-7276 100% Sn, 0805 size** and subjected to temperature cycling stress as certified by Silicon Cert Ltd. meet the acceptance requirements for Class 2 devices as stipulated by iNEMI 'Tin Whisker Acceptance Test Requirements', July 28, 2004, paragraph 18.2.3.





500R15W473KV4 #514-7276, time 0



Fig. 1

250x magnification

Sample 1 - left

Fig. 2

2500x magnification

Sample 1 - left




Fig. 3

250x magnification

Sample 1 - left

#### 500R15W473KV4 - 1000 cycles



500R15W473KV4 #514-7276, 1000 cycles

Fig. 4

**2500x magnification** 

Sample 1 - left





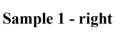


Fig. 5

250x magnification

500R15W473KV4 #514-7276, time 0





Fig. 6 2500x magnification

Sample 1 - right





500R15W473KV4 #514-7276, 1000 cycles



500R15W473KV4 #514-7276, 1000 cycles

Fig. 7

250x magnification


Sample 1 - right

Fig. 8

#### 2500x magnification

Sample 1 - right







500R15W473KV4 #514-7276, time 0

Fig. 9

250x magnification


Sample 3 - left

Fig. 10

2500x magnification

Sample 3 - left





PROPRIETARY Use pursuant to Company Instructions

250x magnification


Sample 3 - left

Fig. 12

2500x magnification

Sample 3 - left








Fig. 13 250x magnification Sample 3 - right

Fig. 14

2500x magnification

Sample 3 - right



Fig. 15

250x magnification

Sample 3 - right

Fig. 16

## 500R15W473KV4 - 1000 cycles



500R15W473KV4 #514-7276, 1000 cycles



2500x magnification Sample 3 - right





#### 500R15W473KV4 #514-7276, time 0



#### PROPRIETARY Use pursuant to Company Instructions

Fig. 17

250x magnification


Sample 5 - left

Fig. 18

2500x magnification

Sample 5 - left





500R15W473KV4 #514-7276, 1000 cycles




Fig. 19

250x magnification

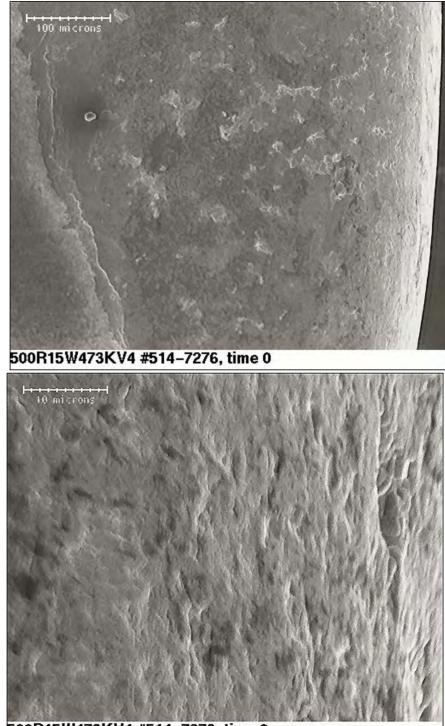
Sample 5 - left

Fig. 20

2500x magnification

Sample 5 - left





500R15W473KV4 #514-7276, time 0

PROPRIETARY Use pursuant to Company Instructions

Fig. 22

Fig. 21


250x magnification

Sample 5 - right

2500x magnification

Sample 5 - right





500R15W473KV4 #514-7276, 1000 cycles




Fig. 23

250x magnification

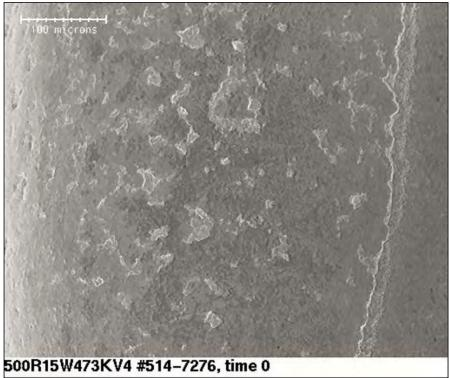
Sample 5 - right

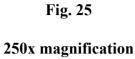
Fig. 24

2500x magnification

Sample 5 - right







#### Sample 7 - left




Fig. 26

2500x magnification

Sample 7 - left






Fig. 27

250x magnification

Sample 7 - left

Fig. 28

2500x magnification

Sample 7 - left




500R15W473KV4 #514-7276, 1000 cycles

cron





500R15W473KV4 #514-7276, time 0



PROPRIETARY Use pursuant to Company Instructions

Fig. 29

250x magnification

Sample 7 - right

Fig. 30

2500x magnification

Sample 7 - right





500R15W473KV4 #514-7276, 1000 cycles

nicr

Fig. 31

250x magnification

Sample 7 - right

Fig. 32

2500x magnification

Sample 7 - right





500R15W473KV4 #514-7276, time 0



Fig. 33 250x magnification


Sample 8 - left

Fig. 34

2500x magnification

Sample 8 - left








Fig. 35

250x magnification


Sample 8 - right

Fig. 36

2500x magnification

Sample 8 - right







500R15W473KV4 #514-7276, 1000 cycles

Fig. 37

250x magnification


Sample 9 - left


Fig. 38

2500x magnification

Sample 9 - left







500R15W473KV4 #514-7276, 1000 cycles

Fig. 39

250x magnification

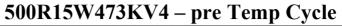
Sample 9 - right

Fig. 40

2500x magnification

Sample 9 - right










Fig. 42

Fig. 41

250x magnification

Sample 10 - left

2500x magnification

Sample 10 - left





Image: Image:

500R15W473KV4 #514-7276, 1000 cycles

Fig. 43

250x magnification

Sample 10 - left


Fig. 44

2500x magnification

Sample 10 - left







PROPRIETARY Use pursuant to Company Instructions

Fig. 45


250x magnification

Sample 10 - right

2500x magnification

Sample 10 - right





PROPRIETARY Use pursuant to Company Instructions

Sample 10 - right

Fig. 48

2500x magnification

Sample 10 - right







500R15W473KV4 #514-7276, time 0

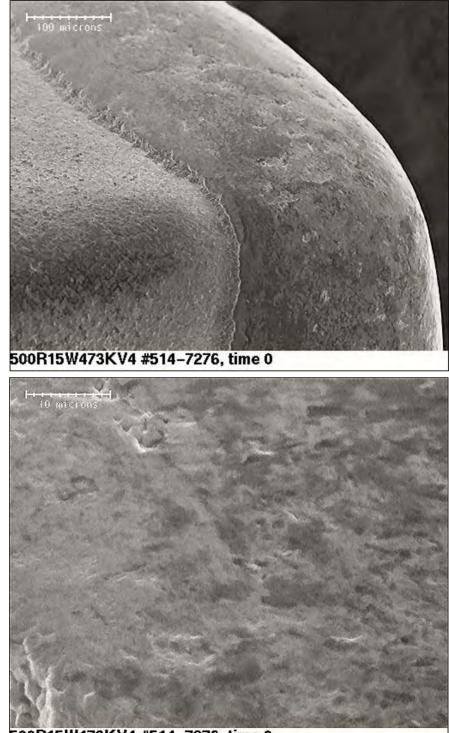
#### Sample 11 - left

Fig. 50

2500x magnification

Sample 11 - left





500R15W473KV4 #514-7276, time 0

250x magnification

Fig. 51

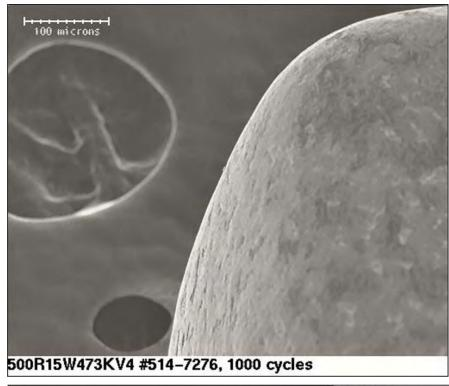
Sample 11 - right

Fig. 52

2500x magnification

Sample 11 - right





10 microns 500R15W473KV4 #514-7276, 1000 cycles

Fig. 54

Fig. 53


250x magnification

Sample 12 - left

2500x magnification

Sample 12 - left





500R15W473KV4 #514-7276, 1000 cycles





Fig. 55

250x magnification

Sample 12 - right

Sample 12 - right





500R15W473KV4 #514-7276, time 0




Fig. 58

Fig. 57

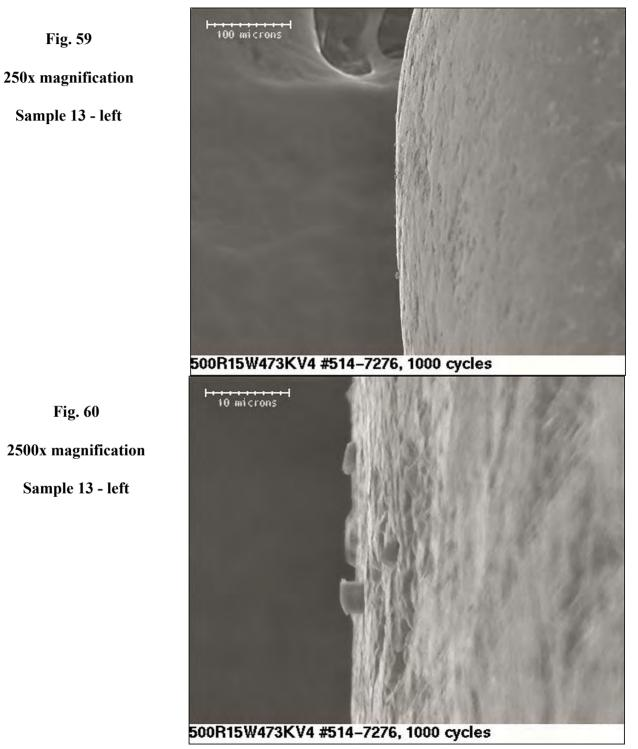
250x magnification

Sample 13 - left

2500x magnification

Sample 13 - left










Fig. 61 250x magnification Sample 13 - right



#### 2500x magnification

Sample 13 - right



500R15W473KV4 #514-7276, time 0






Fig. 63 250x magnification Sample 13 - right




Fig. 64

2500x magnification

Sample 13 - right





500R15W473KV4 #514-7276, time 0




Fig. 65

250x magnification


Sample 15 - left

**Fig. 66** 

2500x magnification

Sample 15 - left





500R15W473KV4 #514-7276, 1000 cycles

Fig. 67

250x magnification

Sample 15 - left

Fig. 68

2500x magnification

Sample 15 - left






Fig. 69 250x magnification Sample 15 - right


Fig. 70

2500x magnification

Sample 15 - right







500R15W473KV4 #514-7276, 1000 cycles

Fig. 71

250x magnification

Sample 15 - right

2500x magnification

Sample 15 - right